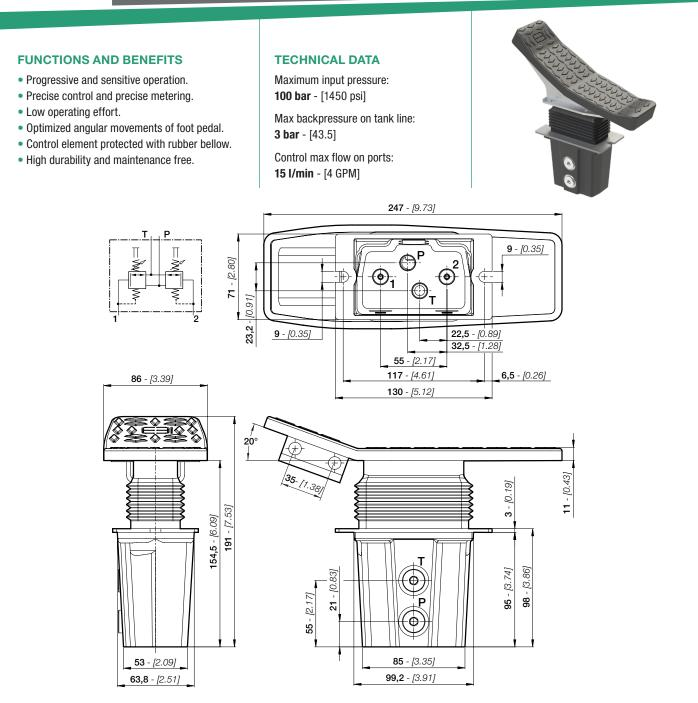


# ESPO2A Pilot control device in Pedal design

Foot pedal 1 axis

DT.ESP02A.01



### DIMENSIONS

The dimensional drawing represents a ESP02A with standard assembly and BSP connections. Differential pedals are available: flat and bent for an optimal ergonomic solution.

| ТҮРЕ        | <b>BSP</b> (ISO 1179-1) | <b>UN-UNF</b> (ISO 11926-1) |
|-------------|-------------------------|-----------------------------|
| INLET - P   | G 1/4                   | 9/16" - 18 UNF              |
| PORTS - 1/2 | G 1/4                   | 9/16" - 18 UNF              |
| OUTLET - T  | G 1/4                   | 9/16" - 18 UNF              |



EBI MOTION CONTROLS s.r.l. a socio unico Operational HQ - Legal HQ Via Andrea Costa, 11/2 40057 Cadriano Granarolo dell'Emilia (Bo) - italy www.ebimc.com

## ESPO2A Pilot control device in Pedal design

Foot pedal 1 axis



#### **TYPICAL CURVES**

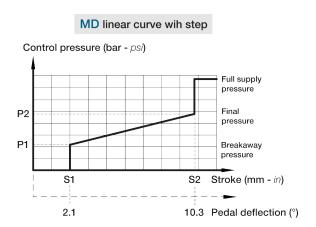
All ESP02A servocontrols are equipped with 2 metering curves (one metering curve each service port). ESP02A tilting foot controls imply the use of limited stroke dedicated curves guaranteeing improved control ergonomics..

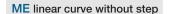
The metering curve classification depends on the control pressure (bar - psi) and stroke lenght (mm - in).

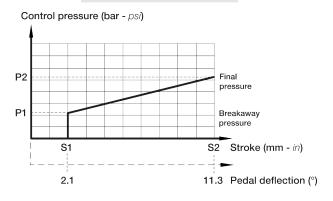
Currently two types of metering curves are available:

- Linear curve with step (MD type)
- Linear curve without step (ME type)

All metering curves are interchangeable.







#### **APPLICATIONS**

EBI motion controls servocontrols foot pedals are used to control the work and drive hydraulics of modern mobile machines with high accuracy, safety and optimal performance.

ESP02A are suited for specialized applications for a variety of mobile equipment such as:



### **OPTIONAL FEATURES**

 ESP02A can be supplied also with dumping system; are required two special metering curves:

> Dumping system with step (MF type) Dumping system without step (MG type).